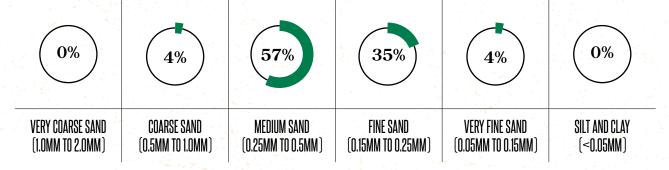
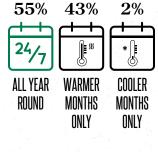


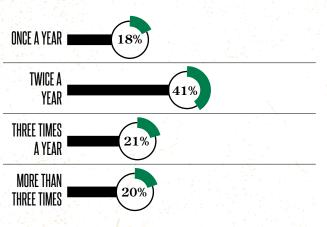
PREFERRED SAND PARTICLE SIZE



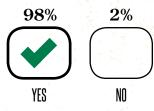
WHEN DO YOU **TOPDRESS?**



HOW FREQUENTLY DO YOU PERFORM A HEAVY TOPDRESS?



DO YOU PERFORM A LIGHT (DUSTING) TOPDRESS IN ADDITION TO A HEAVY TOPDRESS



WHEN YOU LIGHT TOPDRESS, WHAT'S THE FREQUENCY?

And the second		The state of the s	* * * * * * * * * * * * * * * * * * *	
32%	56%	6%	4%	2%
EVERY 7 DAYS	EVERY 14 DAYS	EVERY 21 DAYS	EVERY 28 DAYS	LONGER THAN 28 Days

DO YOU APPLY THE SAME **AMOUNT OF SAND AT EACH TOPDRESSING?**

38% **62**% YES NO