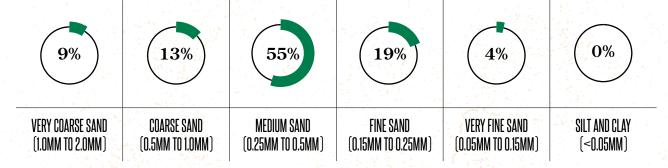









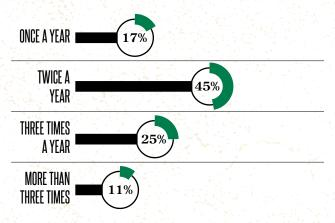
#### PREFERRED SAND PARTICLE SIZE



# WHEN DO YOU TOPDRESS?



## HOW FREQUENTLY DO YOU PERFORM A HEAVY TOPDRESS?



#### DO YOU PERFORM A LIGHT (DUSTING) TOPDRESS IN ADDITION TO A HEAVY TOPDRESS

85% 15% NO NO

## WHEN YOU LIGHT TOPDRESS, WHAT'S THE FREQUENCY?

10%	43%	15%	14%	18%
EVERY 7 DAYS	EVERY 14 DAYS	EVERY 21 DAYS	EVERY 28 DAYS	LONGER THAN 28 Days

### DO YOU APPLY THE SAME Amount of Sand At Each Topdressing?

63% 37% NO NO